# Systematics of *Polistes* (Hymenoptera: Vespidae), with a phylogenetic consideration of Hamilton's haplodiploidy hypothesis

# Kurt M. Pickett\*, James M. Carpenter & Ward C. Wheeler

Division of Invertebrate Zoology, American Museum of Natural History, Central Park West at 79th Street, New York, NY 10023, USA

\* Current address: Department of Biology, University of Vermont, Room 120A Marsh Life Science Building, 109 Carrigan Drive, Burlington, VT 05405, USA

Received 30 Nov. 2005, revised version received 21 Nov. 2006, accepted 4 May 2006

Pickett, K. M., Carpenter, J. M. & Wheeler, W. C. 2006: Systematics of *Polistes* (Hymenoptera: Vespidae), with a phylogenetic consideration of Hamilton's haplodiploidy hypothesis. — *Ann. Zool. Fennici* 43: 390–406.

A review of previously published cladistic analyses of *Polistes* is presented. The two most recent analyses of *Polistes* are shown to be largely consistent phylogenetically. Although the taxonomy implied by each differs, this difference is shown to be mostly due to taxon sampling. After the review, a phylogenetic analysis of *Polistes* — the most data-rich yet undertaken — is presented. The analysis includes new data and the data from previously published analyses. The differing conclusions of the previous studies are discussed in light of the new analysis. After discussing the status of subgeneric taxonomy in *Polistes*, the new phylogeny is used to test an important hypothesis regarding the origin of social behavior: the haplodiploidy hypothesis of Hamilton.

# Prior phylogenetic analyses within *Polistes*

Cladistic analysis of species-level relationships within *Polistes* was first carried out with a limited, specific objective: to determine relationships among the socially parasitic inquiline species and their host species; that is, to test Emery's Rule. Analyses of allozymes (Carpenter *et al.* 1993) and COI sequence data (Choudhary *et al.* 1994) thus treated nine species, the three inquilines, their hosts, and outgroups. Analysis of these data sources combined with morphology (Carpenter 1997) treated 11 species. The inquilines and their hosts are European, while the outgroups were North American species, so while these studies achieved their goal, with resolutions leading to rejection of Emery's Rule, they had little to say about broader phylogenetic patterns within the genus.

The first large-scale analysis within *Polistes* was Carpenter (1996), who studied the morphology of 144 species and an additional 43 subspecies, thus sampling most of the diversity within the genus (presently 204 species and an additional 99 subspecies). He presented three analyses of 33 morphological characters — first treating the 12 subgenera recognized by Richards (1973, 1978) as groundplan terminals, then subdividing these into subgenera and species groups invariant for informative characters (i.e., as summary terminals). Neither

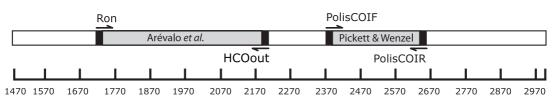


Fig. 1. A map of COI, numbered according to its position within the complete *Drosophila yakuba* mitochondrial genome. The map indicates the primers and regions of COI employed in previous analyses (*see* text).

of these first two analyses completely resolved relationships among these groups, but the second did show that the New World subgenus Aphanilopterus was paraphyletic in terms of the subgenera Epicnemius, Fuscopolistes, Onerarius, and Palisotius (all from the New World as well). In addition, this analysis found Epicnemius to be paraphyletic in terms of Onerarius, Palisotius and Fuscopolistes. The analysis also established all the New World species as a monophyletic lineage. Accordingly, Carpenter (1996) synonymized Epicnemius, Onerarius, Palisotius, and Fuscopolistes with Aphanilopterus (henceforth Aphanilopterus; cf. Aphanilopterus sensu Richards, henceforth Aphanilopterus s. str.). Thus Aphanilopterus in the present sense is a monophyletic subgenus. Carpenter (1996) also synonymized the subgenera Polistella with Stenopolistes, Polistes s. str. with Sulcopolistes, and Gyrostoma with Megapolistes, in each case after demonstrating paraphyly. A third analysis by Carpenter (1996) of the four subgenera resulting after synonymy of both New World and Old World subgenera did not resolve relationships among Gyrostoma and Polistella, but did show a sister-group relationship between Polistes s. str. and Aphanilopterus.

The first extensive molecular treatment was by Arévalo *et al.* (2004), which included 33 species of *Polistes*, along with 33 species of other tribes of Polistinae. The molecular data consisted of mitochondrial COI sequences, three nuclear DNA microsatellite flanking sequences, and the three repeat motifs for the microsatellites represented by gap-coding. These data were combined with the adult morphological characters of Carpenter (1996), with characters used by Carpenter *et al.* (2000) in their study of the genus *Polybia*, with larval characters taken from Kojima (1998) supplemented by other literature sources (Reid 1942, Dias Filho 1975, Wheeler & Wheeler 1979, Yamane & Okazawa 1981, Nelson 1982, Kojima & Yamane 1984, Kojima & Keeping 1985, Kojima 1987), and with characters of nest architecture from Wenzel (1993). In the combined analysis, as with Carpenter (1996) the clade for the New World species of *Polistes* was monophyletic, as were each of the Old World subgenera. However, among the Old World taxa *Polistes s. str.* was more basal than *Polistella* and *Gyrostoma (Megapolistes)*. Moreover, within the New World clade, both *Aphanilopterus s. str.* and *Epicnemius* were monophyletic (however, the species sample was respectively just ten and two species).

Pickett and Wenzel (2004) subsequently analyzed 40 species of Polistes (33 of which were Aphanilopterus spp.) using slightly modified morphological data and a different, nonoverlapping fragment of COI (Fig. 1). As with the preceding studies, the New World species of Polistes formed a monophyletic group. The arrangement among the Old World subgenera was different from both of the previous studies, but was based on just five species. In contrast to the study by Arévalo et al. (2004), the results of Pickett and Wenzel (2004) agreed with Carpenter's (1996) conclusions that neither Aphanilopterus s. str. nor Epicnemius are monophyletic. Pickett and Wenzel (2004) also indicated paraphyly of Fuscopolistes, which had not been suggested by previous work.

It may seem unexpected that the same locus (COI) might support different topologies. This finding, though, is not surprising when it is realized that the process of evolution can change through time, even within a single locus. This phenomenon of heterotachy (Lopez *et al.* 2002), in which rates of evolution change both across and within sites, is known to occur in many loci, especially those that are protein-coding (e.g. Fitch 1976). COI itself has recently been shown

to exhibit statistically significant heterotachy in lineages of social wasps (Pickett *et al.* 2005). Further, the half of the gene closest to the 5' end exhibits more heterotachy than the half near the 3' end, and that heterotachy is exhibited differentially across the lineages (i.e., some branches exhibit heterotachy in part of the gene, but not in others; Pickett *et al.* 2005). With this in mind, the different results obtained by Arévalo *et al.* (2004) and Pickett and Wenzel (2004) are not so unexpected after all.

Even considering issues of heterotachy, however, close examination of the topologies offered by Arévalo et al. (2004) and Pickett and Wenzel (2004) reveal less conflict than their differing taxonomic findings suggest. While it is true that Arévalo et al. (2004) found two subgenera to be monophyletic while Pickett and Wenzel (2004) did not, this is due mainly to differential taxonomic sampling within Polistes. For example, Arévalo et al. (2004) report that Fuscopolistes is monophyletic, whereas Pickett and Wenzel (2004) found it polyphyletic, in the form of two well-separated clades. One of the clades in Pickett and Wenzel (2004) comprised three taxa (P. flavus, P. poeyi, and P. perplexus) not included in the Arévalo et al. (2004) analysis. As such, had these taxa been omitted from Pickett and Wenzel, that study too would have reported the monophyly of Fuscopolistes. Also, if the preferred cladogram from Pickett and Wenzel (fig. 4) is pruned to include only those taxa found in Arévalo et al. (2004), the two species of Epicnemius would also form a monophyletic group, as in Arévalo et al. (2004). Aphanilopterus sensu stricto, however, is still rendered paraphyletic by representatives of Richards' (1973) subgenera Onerarius (Polistes carnifex) and Palisotius (Polistes major); on this last point, Arévalo et al. (2004) and Pickett and Wenzel (2004) disagree for reasons other than taxon sampling.

Because there are both taxon sampling and evidentiary differences between the two studies, conducting a new analysis that combines the two fragments of COI for as many taxa from the two studies as possible is the logical next step to resolving the differences. Herein, we perform such a combined analysis. We also include additional molecular data from the same locus (*see* "DNA extraction, amplification, and sequencing" below), adult morphological data as modified from Pickett and Wenzel (2004) and larval data from the literature (partly used by Arévalo *et al.* 2004; *see* below); the Pickett and Wenzel (2004) morphology set was chosen over that in Arévalo *et al.* (2004) because the latter data were compiled so as to represent variability across the Polistinae, whereas the dataset of Pickett and Wenzel (2004) was constructed to capture variability within *Polistes*. After presentation of the simultaneous analysis (Kluge 1989, Nixon and Carpenter 1996), we use the resulting phylogeny to investigate an historically important hypothesis of social evolution.

### Materials and methods

In all, we treat 48 taxa (*see* Appendix). These include all *Polistes* species from Arévalo *et al.* (2004) and all taxa, both species and subspecies, from Pickett and Wenzel (2004) save those with substantial gaps in the molecular data (*see* below).

#### Morphological data

The morphological data all derive from data matrices used in previously published analyses, with adult morphology from Carpenter (1996) and Pickett and Wenzel (2004), with larval morphology from Kojima (1998) supplemented by Dias Filho (1975), Richards (1978), Wheeler and Wheeler (1979), Nelson (1982), Kojima and Yamane (1984), and Kojima (1987). The morphological and behavioral matrix appears in the Appendix. The matrix, containing 48 characters, differs from that of Pickett and Wenzel (2004) in the following ways:

- The following characters from Pickett and Wenzel (2004) were not included here: Character 2: *jugal lobe*; Character 11, *male mandibular teeth*; and Character 21, *hindtrochanter*. These characters are pertinent to species not part of the present analysis.
- 2. Character 7, *occipital carina* (Character 12 in Pickett and Wenzel) is treated as additive.
- 3. Character 10, dorsal groove (Character 16 in

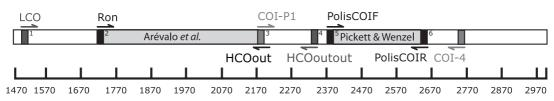


Fig. 2. A map of COI, as in Fig. 1, indicating the position of all primers and fragments used in the present analysis. The six fragments delimited by the eight primers are numbered from left to right.

Pickett and Wenzel) is treated as additive and *P. testaceicolor* is coded with state 1.

- Character 7, pronotal carina (Character 13 in Pickett and Wenzel) is reworded and recoded here.
- 5. Character 22 of Pickett and Wenzel, *claws*, contained an error: *P. stigma bernardii* was coded as symmetrical. The error is corrected here (asymmetrical: Character 15).
- 6. Here we add 24 larval characters, included in Arévalo *et al.*, with one character (Character 62 in Arévalo *et al.*), *mandibular teeth*, recoded as two states (here, Character 35).

# DNA extraction, amplification, and sequencing

Arévalo et al. (2004) employed a fragment of COI delimited by the primers CI-J-1729, nicknamed "Ron", (5'-GGAGCTCCTGACAT-AGCATTCCC-3'), and CI-J-2191, nicknamed (5'-GAAGTTTATATTTTAATTT-"HCOout", TACCTGG-3'; see Fig. 1). Pickett and Wenzel employed a fragment of COI delimited by the primers CI-J-2371, nicknamed "PolisCOIF" (5'-CGTGCATATTTTACCTCAGCAA-3') and CI-J-2638, nicknamed "PolisCOIR", (5'-GCAGGATTTATCCATTGATTCC-3<sup>^</sup>). In order to minimize the undesirable effects of missing data, we attempted to obtain both (1) the Polis-COIF-PolisCOIR region for all the Arévalo et al. (2004) Polistes spp., and (2) the Ron-HCOout region for all Polistes and Vespula spp. included in Pickett and Wenzel (2004). These new fragments were added to the COI sequence data from Arévalo et al. (2004) and Pickett and Wenzel (2004); we did not include the microsatellite flanking sequences or the repeat motif data from Arévalo et al. (2004), the inclusion of which does not alter the results (data not shown).

Whenever possible, DNA was extracted from alcohol-preserved specimens or from fresh (flash frozen) specimens. For these types of specimens, flight muscle is the optimal template. When pinned museum specimens were the only available source of template for a taxon, the terminal antennomere was used as the template. For very old specimens, extraction proceeded via a modified CTAB protocol (as discussed in Pickett and Wenzel [2004]). A standard Qiagen kit was used for fresh, EtOH-preserved, and recently-collected (< 5 years) pinned specimens. Most of the older dried specimens were extracted using the CTAB protocol.

Because many of the specimens used were pinned, museum specimens, we were only partially successful. In an effort to fill in these gaps of data, we employed a number of primer pairs that permit the amplification of fragmented DNA. In addition to the primers mentioned above, the following primers were used in various combinations: CI-J-1490, nicknamed "LCO" (5'-GGTCAACAAATCATAAAGATATTG G-3'); CI-J-2172, nicknamed "COI-PI" (5'-TTGATTTTTTGGTCAYCCWGAAGT-3'); CI-J-2329, nicknamed "HCOoutout" (5'-GTAAATA TATGRTGDGCTC-3'); and CI-J-2763, nicknamed "COI-4" (5'-CCWVYTARDCCTARRAA RTGTTG-3'). The linear arrangement of all primers used is indicated in Fig. 2.

The LCO-HCOoutout fragments were amplified using the following PCR program: Initial denature: 94 °C for 5 min.; denature 94 °C for 15 sec.; annealing: 50–42 °C for 5 sec.; extension: 68 °C for 30 sec.; repeat denature-extension 40 times; final extension: 72 °C for 7 min. The COI-PI to COI-4 fragments were amplified using a different program, optimized for this portion of the gene: Initial denature: 94 °C for 5 min.; denature 94 °C for 15 sec.; annealing: 50–42 °C for 30 sec.; extension: 68 °C for 30 sec.; repeat denature-extension 40 times; final extension: 72 °C for 7 min.

Sequencing was performed using the dideoxy termination method with dye-labeled terminators using the ABI Prism BigDye Terminator Cycle Sequencing Ready Reaction Kit with AmpliTaq DNA polymerase and run on the ABI Prism 377 DNA sequencer and ABI Prism 3700 DNA analyzer (Perkin-Elmer). Complementary strands were combined and edited with the computer program Sequencher 4.2 (Gene Codes Corporation).

Six fragments (numbered in Fig. 2) are delimited by the eight primers. To avoid serious problems due to missing data, we excluded any taxa for which more than 30% of the total molecular data were missing. That meant the removal of the following taxa, all of which appeared exclusively in the analysis by Pickett and Wenzel (2004): P. actaeon, P. bahamensis, P. billardieri biglumoides, P. comanchus comanchus, P. consobrinus, P. flavus, P. infuscatus ecuadorius, P. major castaneicolor, and P. minor (the extracts for these deriving from the oldest of the pinned specimens, all collected from 14 to 50 years ago; see Pickett and Wenzel 2004: table 1). Of the remaining 48 taxa sequenced, edited and treated here, 13 taxa lack the first fragment, three taxa lack the second fragment, 15 taxa lack the third fragment, 25 taxa lack the fourth fragment, 12 taxa lack the fifth fragment, and only 19 taxa contain the sixth fragment; some fragments are partially incomplete to primers. In the final matrix, all primer regions not sequenced using other primer pairs were removed.

#### Phylogenetic analysis

For the morphological data alone (and the analyses of the multiply aligned molecular data; *see* below) the following search strategy was implemented in TNT (Goloboff *et al.* 2003a). For each of 100 replicates, one Wagner tree (Kluge & Farris 1969) was built via random taxon addition sequence and the following search techniques and parameters employed: 40 parsimony ratchet (Nixon 1999) iterations (re-weighting 15% of the characters), 20 rounds of tree drifting, 5 rounds of tree fusing, and sectorial searching (Goloboff 1999). This search strategy was implemented using the following command line: "xmult = replications 100 ratchet 40 drift 20 fuse 5".

Both multiple sequence alignment and Direct Optimization ("Optimization Alignment" of Wheeler [1996]) + Iterative Pass Optimization (Wheeler 2003a) (hereafter DO-IPO) were employed when molecules were analyzed alone, and when they were analyzed simultaneously with the morphology. For multiple sequence alignment, the six orthologous fragments of COI amplified using the same primer pairs (see above) were aligned using default parameters in the program MALIGN (Wheeler & Gladstein 1994). These multiply-aligned fragments were then concatenated in their linear order by reference to their known positions in the Drosophila yakuba mitochondrial genome (Fig. 2). For DO-IPO, the same six fragments of COI were arranged in the same way, however character-state transformations within the five fragments were not treated as statically aligned. Instead, the fragments themselves were optimized dynamically and assigned during optimal tree search using the program POY (MPI version 3.0.12a-1116878497.04) (Wheeler et al. 2004). For all analyses - morphological, molecular, and combined - data were analyzed under the parsimony optimality criterion.

The DO-IPO search proceeded via the following strategy in POY (commands in parentheses follow the operation). The direct optimization (Wheeler 1996) method was implemented via the Implied Alignment approach (-staticapprox) which optimizes the same algorithm, but much more efficiently (Wheeler 2003b). All processes were parallelized (-parallel) via LAM Message Passing Interface across 22 hyperthreaded 2.8 GHz Pentium-class, Myrnet-linked Linux PCs (-np 21). One node was used as the master (by default) and the remaining nodes were set as slaves (-solospawn 20). One hundred parallelized replicates of 20 random addition sequences were implemented (-replicates 100, -multibuild, -buildsperreplicate 20); by default, each of these 2000 Wagner (Kluge & Farris 1969) builds were swapped via TBR, holding up to five trees per replicate (-maxtrees 5). Each build and round of swapping was followed by five parallelized rounds of the parsimony ratchet (Nixon 1999); trees from the ratchet were also swapped via TBR (-ratchettbr 5). Trees resulting from this search were further refined by submitting them back to POY for a complete round of SPR-based tree fusing (Goloboff 1999; -treefusespr). Trees from that refinement stage were resubmitted to POY and refined further via IPO (Wheeler 2003a; -iterativepass -exact). The implied alignments from the DO-IPO analyses were submitted to TNT for additional swapping to ensure that all optimal trees for that homology scheme were discovered.

Both molecular homology schemes (whether *a priori* [via multiple alignment] or *a posteriori* [via DO-IPO]) resulted in the same topological results. The six fragments are available via Genbank under the following accession numbers (EF136414–EF136461).

#### Support

Numbers below branches are support values deriving from implementation of 10 000 pseudoreplicates of symmetric resampling, reported as GC scores (Goloboff *et al.* 2003b) in TNT (*see* Figs. 3–5). Traditional resampling measures (i.e., bootstrap and jackknife) are influenced by characters that are uninformative in a parsimony framework (i.e., invariant and autapomorphic characters), whereas symmetric resampling is not (Goloboff *et al.* 2003b).

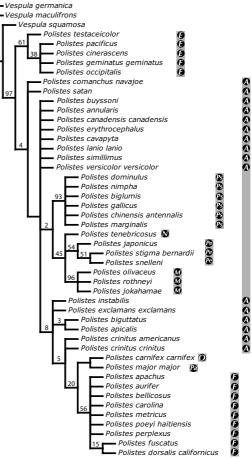
## Results and discussion of phylogenetic analysis

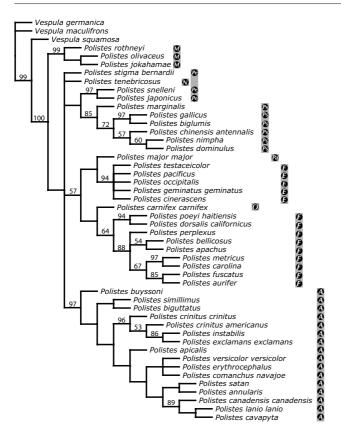
The results of the analysis of morphology alone, COI alone, and the simultaneous analysis of morphology and COI are shown in Figs. 3–5, respectively. After reporting and briefly discussing the results of these analyses of morphology and COI alone, only the simultaneous analysis will be considered further, as it is to be preferred for well established reasons (*see* Kluge 1989, Nixon and Carpenter 1996), not the least of which is that *a priori* exclusion of data not consistent with the investigator's favored views is antithetical to empiricism (*contra* Hunt 2006).

The minimum length of 132 (CI = 0.47, RI = 0.80) was found for the analysis of morphology

**Fig. 3.** The strict consensus of 7536 equally parsimonious trees resulting from the analysis of morphology alone. Grey rectangles with black circles indicate membership in Richards' (1973, 1978) subgenera. Key to letters in black circles are as follows: A = Aphanilopterus s. str.; E = Epicnemius; F = Fuscopolistes; M = Megapolistes; N = Nygmopolistes; O = Onerarius; Pa = Palisotius; Pe = Polistella; Ps = Polistes sensu stricto. Numbers above branches are symmetric resampling (Goloboff*et al.*2003b) values.

alone. Of the 317 816 713 trees examined, 91 equally parsimonious trees resulted. The search process took 15 seconds on a 1.5 GHz G4 PowerPC Macintosh Powerbook. Swapping the trees to completion via the Tree Bisection Reconnection method (TBR; "bbreak = tbr") found a total of 7536 trees. This final swapping procedure took 30 seconds and examined 257 122 528 trees. The strict consensus (L = 145) of all trees is presented in Fig. 3. In the analysis of molecules alone, the tree searches in TNT and POY resulted in four





trees (L = 2396. CI = 0.347, RI = 0.507). The strict consensus (L = 2452) of these four trees is presented in Fig. 4. For the simultaneous analysis of morphology and molecules, two trees (L = 2556, CI = 0.349, RI = 0.528) were found; TBR swapping (in TNT) did not find additional trees. The strict consensus of the 2 trees (L = 2558) is shown in Fig. 5.

The results from the analysis of morphology alone (Fig. 3) differ somewhat from those of Carpenter (1996) and Pickett and Wenzel (2004). Although *Polistella*, *Polistes s. str.*, and *Megapolistes* are monophyletic, these Old World groups unexpectedly render the New World *Aphanilopterus s. str.* paraphyletic. As mentioned above, Carpenter (1996) also reported a paraphyletic *Aphanilopterus s. str.*, but in that study the paraphyly was due to *Epicnemius* and *Fuscopolistes*, only the latter of which renders *Aphanilopterus s. str.* paraphyletic here. In the analysis of COI alone, no Old World taxa render New World subgenera paraphyletic, but the relationships of the Old World subgenera are not well **Fig. 4.** The strict consensus of four equally parsimonious trees resulting from the analysis of the COI data alone. Grey rectangles with black circles indicate membership in Richards' (1973, 1978) subgenera. Key to letters in black circles are as follows: A = *Aphanilopterus s. str.*; E = *Epicnemius*; F = *Fuscopolistes*; M = *Megapolistes*; N = *Nygmopolistes*; O = *Onerarius*; Pa = *Palisotius*; Pe = *Polistella*; Ps = *Polistes sensu stricto*. Numbers above branches are symmetric resampling (Goloboff *et al.* 2003b) values.

resolved. *Polistella* is polyphyletic, and *Nyg-mopolistes* is not sister to *Megapolistes*; both of these results are in conflict with both Carpenter (1996) and Arévalo *et al.* (2004) (but similar to the molecular-only tree of Arévalo *et al.* [2004: fig. 2]). As in the molecular-only tree of Pick-ett and Wenzel (2004: fig. 3), there is no New World clade, but the relationships among the New World subgenera are much more structured, with clades resolving the sister groups of *Paliso-tius, Epicnemius, Onerarius, and Fuscopolistes.* 

The strict consensus of the analysis of both morphology and COI is the most resolved and most consistent with traditional taxonomy (Fig. 5). Single species represent *Nygmopolistes (P. tenebricosus), Onerarius (P. carnifex carnifex)* and *Palisotius (P. major major)*, and so the monophyly of these groups is untested; however, all are in positions potentially consistent with their recognition (that is, not rendering other subgenera paraphyletic). Other than these, the monophyly of all of Richards' (1973, 1978) subgenera differs sharply from the situation pre-



Fig. 5. The preferred phylogeny: The strict consensus of two equally parsimonious trees resulting from the simultaneous analysis of COI data and morphology. Grey rectangles with black circles indicate membership in Richards' (1973, 1978) subgenera. Key to letters in black circles are as follows: A = Aphanilopterus s. str.; E = Epicnemius; F = Fuscopolistes; M = Megapolistes; N = Nygmopolistes; O = Onerarius; Pa = Palisotius; Pe = Polistella: Ps = Polistes sensu stricto. Numbers above branches are symmetric resampling (Goloboff et al. 2003b) values.

sented in the total evidence phylogeny of Pickett and Wenzel (2004). In Pickett and Wenzel (2004), none of the tested subgenera were monophyletic. The lack of monophyly in Pickett and Wenzel (2004) may well be simply due to the small amount of data analyzed, or it may be because of taxa included in that study that were not included here (*see* above). Analysis of additional taxa and data will be required to settle that question. In Arévalo *et al.* (2004), their tested subgenera were monophyletic, but the relationships of many of the subgenera were unresolved, and other subgeneric relationships are inconsistent with the present findings.

#### Old World subgenera

As mentioned above, the present phylogeny (Fig. 5) is inconsistent with previous studies regarding the relationships of the Old World subgenera. *Megapolistes* is monophyletic and sister to all other *Polistes*. No previous phylogenetic studies show this relationship. Arévalo *et al.* (2004) found a monophyletic *Megapolistes* (of two taxa), which was sister to *Nygmopolistes*. Pickett and Wenzel (2004) did not show these subgenera as sisters, nor was *Megapolistes* sister to the remaining *Polistes*.

Nygmopolistes in the present analysis is sister to a monophyletic Polistella, (P. stigma bernardii + (P. japonicus + P. snelleni)); the relationship of that clade, and its position as sister to (Polistes s. str. + Aphanilopterus) are relationships that have not been recovered before in a phylogenetic analysis. Even if Nygmopolistes is ultimately not recognized (see discussions in Carpenter [1996] and Pickett and Wenzel [2004]), its synonymy with Megapolistes is not supported here (as discussed in Pickett and Wenzel [2004]). Polistes s. str. is monophyletic, as in Arévalo et al. (2004); Pickett and Wenzel (2004) included only one member of this subgenus, P. dominulus. However, the current placement of Polistes s. str. is inconsistent with the findings of both Pickett and Wenzel (2004) and Arévalo et al. (2004), in which the subgenus was found to be sister to (Megapolistes + Aphanilopterus s. str.) or sister to all other Polistes, respectively. The current placement of Polistes s. str. is as reported in Carpenter (1996).

#### New World subgenera

The resolution among the New World subgenera is better than any previous analysis. All tested subgenera are monophyletic. Onerarius (P. carnifex carnifex) and Palisotius (P. major major) are sister to a monophyletic Fuscopolistes and a monophyletic Epicnemius, respectively. This finding is not inconsistent with Arévalo et al. (2004), wherein the relationships were not resolved, but is inconsistent with Pickett and Wenzel (2004), who found Onerarius and Palisotius to render Aphanilopterus s. str. paraphyletic. Indeed, in Pickett and Wenzel (2004), Aphanilopterus s. str. was also rendered paraphyletic by components of the polyphyletic Fuscopolistes and Epicnemius. In the present analysis Aphanilopterus s. str. itself is supported, as in Arévalo et al. (2004).

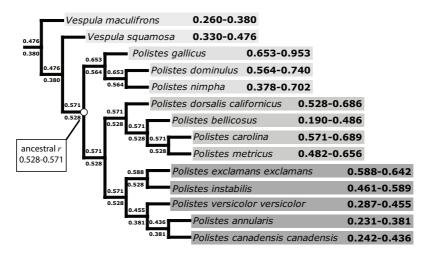
As noted above, Epicnemius is monophyletic. Arévalo *et al.* (2004) included only two representatives of *Epicnemius* in their analysis (*P. cinerascens* and *P. pacificus*). Those two are shown as sisters here, and were part of one clade in Pickett and Wenzel (2004). However, other taxa included in Pickett and Wenzel (2004) did not form a clade of *Epicnemius*. Two of those taxa are excluded from the present study (*P. actaeon*, *P. billardieri biglumoides; see* above). However, the exclusion of these taxa here does not account entirely for the disagreement, as *P. occipitalis* was present both in Pickett and Wenzel (2004) and the present study, and it did not form a clade with other *Epicnemius* in the former, but does here. Carpenter's (1996) finding of paraphyly of *Epicnemius* was based on placement of a species not included here, *P. thoracicus*, and thus the current results cannot test that conclusion.

Similar statements can be made for *Fuscopolistes*. Arévalo *et al.* (2004) found a monophyletic *Fuscopolistes*. However, Pickett and Wenzel (2004) found two clades of the group, and some of those taxa are not included here (i.e., *P. flavus* and *P. poeyi poeyi*). However, *P. perplexus* was included in Pickett and Wenzel (2004) and it did not form a clade with the other *Fuscopolistes*, whereas it does here.

In short, the specific details of the phylogeny continue to change. The findings of subgeneric monophyly in Arévalo et al. (2004) are largely supported, though the relationships of the subgenera are either contradicted or much better resolved. Essentially all the findings of Pickett and Wenzel (2004) with respect to subgeneric relationships are contradicted. Such flux is to be expected, at least to some extent, for any phylogeny, especially when the amount of data brought to bear is still small (as is the case here). The addition of more data will surely continue to shape our understanding of the group. Again, although the present phylogeny treats more Polistes species than any previous molecular analysis, and is the most data-rich analysis to date, it does not include all of the species treated by Carpenter (1996). Moreover, although we believe this to be the best supported hypothesis to date, we do not consider the support especially robust. We are presently compiling a large phylogenetic dataset including all New World Polistes, and we will await the results of that analysis before considering taxonomic recommendations.

# Testing Hamilton's haplodiploidy hypothesis

The phylogeny presented in Fig. 6 is the most data-rich phylogeny of *Polistes* presented to date. Certainly, more data will inform us further



**Fig. 6.** Complete optimization of the continuous character "worker-worker relatedness". Relatedness data are optimized onto a taxon-reduced version of the strict consensus topology resulting from the simultaneous analysis of all data. Measured ± standard deviations were gathered from the literature (*see* text). The method optimizes ranges in terminal taxa via the same standard additive optimization calculus used to treat ranges in ancestors. Values above and below are up-pass optimizations of the standard error ranges of relatedness provided for the terminals.

of the relationships of these and other *Polistes* spp. As with all scientific questions, new data may alter views based on fewer data. However, perfect phylogenies are not needed to answer certain questions (Wenzel 1997). Certain aspects of this phylogeny are sufficiently resolved and sufficiently consistent with previous work to warrant its use to begin to address some of the many behavioral hypotheses that have been proposed. Polistes is both a model organism for understanding social evolution in general, and behaviorally interesting in its own right. As such, we will use the current phylogeny to address an important hypothesis of the evolution of social behavior: the so-called haplodiploidy hypothesis.

#### Hamilton's hypothesis

In what has become one of the most influential articles in modern biology, Hamilton (1964a) presented a cogent mathematical hypothesis now known as kin selection theory (Maynard Smith 1965). In his classic paper, Hamilton (1964a) described what he called a simple model for the evolution of a gene for altruism. Hamilton's model includes a number of parameters. A shorthand is frequently used to represent Hamilton's ideas, although Hamilton never stated his mathematics in this way: Br > C, where B is the benefit (in reproductive success) gained by the recipient of altruism, C is the cost (in reproductive success) incurred by the altruist, and r is the coefficient of relatedness between the recipient of altruism and the particular altruist. In his formulation, Hamilton referred to r as the *diluting effect*, because unless the relatedness is 1.0, as in clonal systems (or if metazoans are viewed as groups of individual cells), the relatedness will always reduce the benefit.

In part II of his paper, in a section entitled "A hypothesis concerning the social tendencies of the Hymenoptera", Hamilton (1964b) presents his now well-known hypothesis that the haplodiploid system of sex determination in Hymenoptera — in which sisters can potentially have a relatedness of 0.75 — can cause the benefit to the recipient of altruism to be *diluted less* than in the more typical diplo-diploid systems. Thus, haplodiploidy can favor the evolution of altruism.

Reasoning by throught experiment certainly can shed light on the plausibility of the haplodiploidy hypothesis. Sometimes, particular examples of high relatedness in colonies of extant taxa are used to infer that the ancestor of *Polistes* may have had similarly high within-colony relatedness. Other arguments hold that high relatedness in other hymenopterans, or other social animals, suggests that we should conclude that Hamilton's hypothesis is correct. On the other hand, it is also argued that the scheme loses power when it is considered that, *on average*, wasp females are related to their siblings no more than diplodiploid organisms, or that female-biased sex ratios render preferential investment in females less valuable. All of these arguments and others, many of which have cogent mathematical support, have been offered as inferential tools in the discussion of the applicability of Hamilton's haplodiploidy hypothesis.

Clearly, inference is the only available tool, but previous inferences tend to be heavy on theoretical argument and light on relevant empirical data. Direct inference of the ancestor of Polistes can be accomplished, however, using a phylogeny and via optimization of the relevant characters. The supported conclusion regarding the nature of the ancestor is needed to test Hamilton's hypothesis, as it is a hypothesis regarding the origin of sociality. While the potential of Polistes to realize this heightened relatedness is not in dispute, whether it in fact occurred in the ancestor of Polistes has never been addressed critically. If the ancestor is inferred to have had a within-colony relatedness above what is expected from diplo-diploid organisms, the hypothesis is supported; if, alternatively, the ancestor is shown to have relatedness values near 50%, then the hypothesis is not supported. Here we conduct a test of these two alternatives. With more data - both of the phylogeny and of within-colony relatedness - a more accurate image will take focus. This, however, is the first empirical attempt to answer this question so key to Hamilton's popular idea.

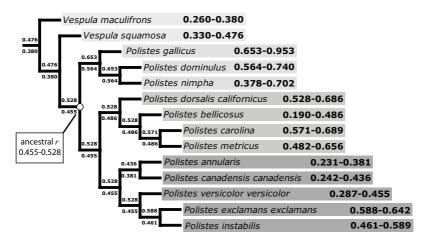
#### The optimization method

Wagner parsimony (Kluge & Farris 1969, Farris 1970), also known as additive character optimization, was the first quantitative cladistic optimization method, and it is still in wide use today. The method is primarily used to establish differential costs for transformations across character states arranged in linear order (usually according to similarity assessment). For example, if three character states  $\{0,1,2\}$  are observed, and 1 is deemed to be of intermediate similarity, then additive coding can be used to assert this judgment. The method permits the stipulation that transformations from 0 to 1 or from 1 to 2 cost the same (for example, a cost of 1), but the cost of transformation from 0 to 2 is equal to the costs of transforming from 0 to 1 plus the cost of transforming from 1 to 2 (hence, additive). This method, though usually employed for discrete morphological traits, permits the treatment of continuous characters in phylogenetic analysis. Additive optimization may be ideal for such characters as it specifically calculates homology across ranges of character states, it avoids entirely the problems of discretizing continuous characters, and it can accommodate the problem of significant differences between ranges (Goloboff et al. 2006).

Implementations for continuous characters have existed for some time (see Goloboff et al. 2006), but these do not permit the use of ranges of data nor optimization onto multifurcating topologies. A new implementation in TNT (Goloboff et al. 2003a) accommodates both of these concerns. This implementation allows the user to input ranges as values for terminal taxa and either involve them in the phylogenetic analysis or optimize them post hoc on a given tree. The use of ranges requires no change in the method, as the values of hypothetical ancestors are often ranges when characters are treated as additive. The use of ranges also has the advantage of using the data as they arise, as well as avoiding some of the unfortunate outcomes of attempting to discretize continuous data (see Farris 1990).

#### **Relatedness data**

Because *Polistes* has been so central to testing theories of social evolution, the nestmate relatedness of many species has been measured, primarily for investigations of kin selection theory. Different studies have investigated relatedness of different nestmates (e.g., Strassmann *et al.* 1989, Field *et al.* 1998, Queller *et al.* 2000) in *Polistes*. Hamilton's haplodiploidy hypothesis might be relevant to any of these, but we will focus



**Fig. 7.** Complete optimization of the continuous character "worker–worker relatedness". Relatedness data are optimized onto a taxon-reduced version of the summary topology implied by resampling (*see* text). Measured  $\pm$  standard deviations were gathered from the literature (*see* text). The method optimizes ranges in terminal taxa via the same standard additive optimization calculus used to treat ranges in ancestors. Values above and below are up-pass optimizations of the standard error ranges of relatedness provided for the terminals.

here on worker-worker relatedness. The main reasons for this focus are simply that there are more measurements of sister-sister relatedness in the literature, and the desire to maximize the number of terminals. This procedure, however, could be applied to any relatedness measurements, although we think combination across category (e.g., sister-sister, daughter-sister, and co-foundress) would result in optimizations that are difficult to interpret. Here, we optimize data from Strassmann et al. (1989) and Ross (1986). Optimized values are reported standard errors about means. For P. exclamans, Strassmann et al. (1989) report values for two populations; for consistency, we use the intersection of those ranges here, as this is the method used in the down-pass of additive optimization.

#### Implementation and results

For the present analysis, relatedness data for only 14 species are treated. As such, the phylogeny from Fig. 5 must be either pruned to these 14, or reanalyzed with only these. Both treatments yield the same topology. This topology, we think, is an uncontroversial, albeit skeletal, representation of the phylogeny of *Polistes*, given the data available. However, there is no resampling support for one of the relationships — that of *P. versi*-

color to the other Aphanilopterus s. str. This is because the 50% majority rule consensus trees deriving from resampling support (whether symmetric or the more traditional [trees not shown]) resolve *P. versicolor* not as forming a clade with P. annularis and P. canadensis canadensis (as in the total evidence tree; see Fig. 5), but forming a clade with P. instabilis and P. exclamans exclamans. Although we consider the tree deriving from the simultaneous analysis of all the data the optimal tree, and do not consider 50% majority rule summaries (no matter what the source of the underlying trees) optimal solutions, given the lack of resampling support in the optimal tree, it may be worth examining the relatedness consequences of this alternate topology before making any strong pronouncements about the haplodiploidy hypothesis. As such, we present both optimizations here (Figs. 6 and 7). In both topologies, the Old World species are separated from the New World taxa, which form a clade, and all three traditional subgenera included (Polistes s. str., Fuscopolistes, and Aphanilopterus s. str.) are monophyletic as the available data suggest the monophyly of these groups. The ancestral character-range optimizations were calculated in TNT on the skeletal Polistes topologies.

Although many of the terminal taxa treated have relatedness ranges far above r = 0.5 in both treatments (Figs. 6 and 7), confirming that hap-

lodiploidy can elevate within-colony relatedness, the optimization of these ranges on the inferred ancestor of *Polistes* does not show this elevated relatedness. The optimized range for the hypothetical ancestor of Polistes is 0.528-0.0571 in the reduced optimal topology (see Fig. 6), or 0.455–0.528 for the tree implied by resampling the matrix, representing the possible rearrangement of P. versicolor (see Fig. 7). In the former (Fig. 6), the range is slightly elevated, but not especially consistent with the expectations of elevated relatedness given by the haplodiploidy system. In the latter (Fig. 7), the range is well within the bounds of what could be expected from the common diplo-diploid system, showing no support for an elevated relatedness due to haplodiploidy. As such, the notion that haplodiploidy may have played an important role in the early evolution of *Polistes* is either weakly supported or unsupported. Of course, sociality did not evolve in the ancestor of Polistes, but earlier. However, the ancestral values for Polistes + Vespula (which, would correspond to the ancestor of Polistinae + Vespinae) shows an even lower relatedness range. As sociality in the Vespidae evolved in the ancestor of the Stenogastrinae + (Polistinae + Vespinae), more data are required to consider if haplodiploidy played a role in the initial evolution of sociality in the Vespidae. This first test, however, does not support the theory for Polistes, a model organism for its investigation.

# Conclusions

Our knowledge of the detailed phylogeny of *Polistes* is still rudimentary. To date, no molecular analysis has included even a quarter of the species as terminals. In general, morphological variation is insufficient at the species level to resolve relationships, and so far, only relatively small fragments of molecular data have been combined with morphology. Both the inclusion of more data and more taxa will continue to improve our estimate of the phylogeny. Until anything resembling phylogenetic stability has been reached, we recommend (1) the continued recognition of but one New World subgenus, *Aphanilopterus*; and (2) the continued recogni-

tion of the Old World subgenera as suggested by Carpenter (1996).

Though rudimentary, the phylogeny of *Polistes* is sufficient to begin testing hypotheses of social behavior. We have begun this with the first phylogenetic test of Hamilton's haplodiploidy hypothesis. The results suggest marginal to no support of the idea that haplodiploidy played an important role in the early social evolution in the genus.

# Acknowledgements

We thank Phil Starks and Stefano Turillazzi for inviting us to participate in the symposium "*Polistes*: The Emergence of a Model Genus". We are grateful for critical comments and discussion from Joan Strassmann, David Queller and Jeremy Fields which greatly improved the manuscript. Finally, we thank Tufts University for hosting the symposium. This research was funded in part by a Theodore Roosevelt Fellowship from the American Museum of Natural History (to KMP), and NASA (NAG5-13028 to WCW). The ongoing research is supported by NSF award number DEB 0634748 (to KMP, JMC, and WCW).

# References

- Arévalo, E., Zhu, Y., Carpenter, J. M. & Strassmann, J. E. 2004: The phylogeny of the social wasp subfamily Polistinae: evidence from microsatellite flanking sequences, mitochondrial COI sequence, and morphological characters. — *BioMed Central Evolutionary Biology* 4: 8.
- Carpenter, J. M. 1996: Phylogeny and biogeography of Polistes. – In: Turillazzi, S. & West-Eberhard, M. J. (eds.), Natural history and evolution of paper-wasps: 18–57. Oxford Univ. Press, Oxford.
- Carpenter, J. M. 1997: Phylogenetic relationships among European Polistes and the evolution of social parasitism (Hymenoptera: Vespidae, Polistinae). — Mémoires du Muséum National d'Histoire Naturelle 173: 135–161.
- Carpenter, J. M., Strassmann, J. E., Turillazzi, S., Hughes, C. R., Solís, C. R. & Cervo, R. 1993: Phylogenetic relationships among paper wasp social parasites and their hosts (Hymenoptera: Vespidae: Polistinae). — *Cladistics* 9: 129–146.
- Choudhary, M., Strassmann, J. E., Queller, D. C., Turillazzi, S. & Cervo, R. 1994: Social parasites in polistine wasps are monophyletic: implications for sympatric speciation. — *Proc. R. Soc. Lond. B* 257: 31–35.
- Dias Filho, M. M. 1975: Contribuição à morfologia de larvas de vespídeos sociais do Brasil (Hymenoptera, Vespidae). — Revista Brasileira de Entomologia 19: 1–36.
- Farris, J. S. 1990: Phenetics in camouflage. *Cladistics* 6: 91–100.

- Field, J., Solís, C. R., Queller, D. C. & Strassmann, J. E. 1998: Social and genetic structure of paper wasp cofoundress associations: tests of reproductive skew models. – *Am. Nat.* 151: 545–563.
- Fitch, W. M. 1976: The molecular evolution of cytochrome c in eukaryotes. – J. Mol. Evol. 8: 13–40.
- Goloboff, P. 1999: Analyzing large data sets in reasonable times: solutions for composite optima. — *Cladistics* 15: 415–428.
- Goloboff, P., Farris, J. S. & Nixon, K. 2003a: TNT (Tree analysis using New Technology), ver. 1.0. — Published by the authors, Tucumán, Argentina.
- Goloboff, P. A., Mattoni, C. I. & Quinteros, A. S. 2006: Continuous characters analyzed as such. – *Cladistics* 22: 589–601.
- Goloboff, P. A., Farris, J. S., Källersjö, M., Oxelman, B., Ramirez, M. J. & Szumik, C. A. 2003b: Improvements to resampling measures of group support. — *Cladistics* 19: 324–332.
- Hunt, J. H. 2006: Evolution of castes in *Polistes. Ann. Zool. Fennici* 43: 407–422.
- Kluge, A. G. & Farris, J. S. 1969: Quantitative phyletics and the evolution of anurans. — *Syst. Zool.* 18: 1–32.
- Kojima, J. 1987: Descriptions of mature larvae of 8 Australian Polistinae (Hymenoptera, Vespidae). – J. Austr. Entomol. Soc. 26: 141–148.
- Kojima, J. 1998: Larvae of social wasps (Insecta: Hymenoptera; Vespidae). — Natural History Bulletin of Ibaraki University 2: 7–227.
- Kojima, J. & Keeping, M. G. 1985: Larvae of Belonogaster juncea colonialis Kohl and B. petiolata (Degeer) (Hymenoptera: Vespidae).—J. Entomol. Soc. Sth. Africa 48: 233–239.
- Kojima, J. & Yamane, S. 1984: Systematic study of the mature larvae of Oriental polistine wasps (Hymenoptera: Vespidae) (I) Species of *Ropalidia* and *Polistes* from Sumatra and Java Islands. — *Reports of the Faculty of Science, Kagoshima University (Earth Sciences and Biology)* 17: 103–127.
- Lopez, P., Casane, D. & Philippe, H. 2002: Heterotachy, an important process of protein evolution. — *Mol. Biol. Evol.* 19: 1–7.
- Nelson, J. M. 1982: External morphology of *Polistes* (paper wasp) larvae in the United States. — *Melanderia* 38: 1–29.
- Nixon, K. C. 1999: The Parsimony Ratchet, a new method for rapid parsimony analysis. — *Cladistics* 15: 407–414.
- Pickett, K. M. & Wenzel, J. W. 2004: Phylogenetic analysis of the New World Polistes (Hymenoptera: Vespi-

dae: Polistinae) using morphology and molecules. — J. Kansas Entomol. Soc. 77: 742–760.

- Pickett, K. M., Tolman, G. L., Wheeler, W. C. & Wenzel, J. W. 2005: Parsimony overcomes statistical inconsistency with the addition of more data from the same gene.— *Cladistics* 21: 438–445.
- Queller, D. C., Zacchi, F., Cervo, R., Turillazzi, S., Henshaw, M. T., Santorelli, L. A. & Strassmann, J. E. 2000: Unrelated helpers in a social insect. – *Nature* 405: 784–787.
- Reid, J. A. 1941: On the classification of the larvae of the Vespidae. – *Trans. R. Entomol. Soc. London* 93: 285–331.
- Richards, O. W. 1973: The subgenera of *Polistes* Latreille (Hymenoptera, Vespidae). — *Revista Brasileira de Entomologia* 17: 85–104.
- Richards, O. W. 1978: The social wasps of the Americas excluding the Vespinae. — British Museum (Natural History), London.
- Ross, K. G. 1986: Kin selection and the problem of sperm utilization in social insects. — *Nature* 323: 798–800.
- Wenzel, J. W. 1993: Application of the biogenetic law to behavioral ontogeny: A test using nest architecture in paper wasps. – J. Evol. Biol. 6: 229–247.
- Wenzel, J. W. 1997: When is a phylogenetic test good enough? — Mém. Mus. natn. Hist. nat. (Paris) 173: 311–345.
- Wheeler, G. C. & Wheeler, J. 1979: Larvae of some eusocial bees and wasps. — *Contributions in Science* 321: 1–19.
- Wheeler, W. 1996: Optimization alignment: The end of multiple sequence alignment in phylogenetics? — *Cladistics* 12: 1–9.
- Wheeler, W. C. 2003a: Iterative pass optimization of sequence data. – Cladistics 19: 254–260.
- Wheeler, W. C. 2003b: Implied alignment: a synapomorphybased multiple-sequence alignment method and its use in cladogram search. — *Cladistics* 19: 261–268.
- Wheeler, W. C. & Gladstein, D. S. 1994: Malign a Multiple Sequence Alignment Program. – J. Heredity 85: 417–418.
- Wheeler, W. C., Aagesen, L., Arango, C. P., Faivovich, J., Grant, T., D'Haese, C., Janies, D., Smith, W. L., Varon, A. & Giribet, G. 2006: Dynamic homology and phylogenetic systematics: a unified approach using POY. – American Museum Novitates.
- Yamane, S. & Okazawa, T. 1981: Mature larvae of some polistine wasps from Papua New Guinea and Fiji, with notes on larval characters of the Old World and Oceanian Polistinae (Hymenoptera: Vespidae). — *Rep. Fac. Sci. Kagoshima Univ. Earth Sci. Biol.* 14: 65–75.

**Appendix.** Morphological character matrix employed and description of states. The following symbols represent specific subset polymorphisms:  $* = \{0,1\}$ ;  $\$ = \{1,2\}$ ;  $\$ = \{1,2\}$ ;  $\# = \{1,2,3\}$ . Question marks indicate unknown, and are treated as a complete subset polymorphisms.

	0 	5 I	10 	15 	20 I	25 I	30 I	35 I
Vespula germanica	0000	000000	)220000	000000	000000	001010	000401	01110100
Vespula maculifrons	0000	000000	220000	000000	00?000	0010?0	000401	??110000
Vespula squamosa	0000	001000	220000	000000	00????	??????	??????	?????????
Polistes annularis	0010	001200	020220	302000	001101	1101?1	111#12	?1?001?1
Polistes apachus	0010	101200	030230	202010	101001	1101?1	*11&12	???011?1
Polistes apicalis	0010	001200	030230	300000	00????	??????	??????	?????????
Polistes aurifer	0010	101200	030230	202010	101001	1101?1	110?02	???011?1
Polistes bellicosus	0010	101200	030230	201010	101001	1101?1	110?02	???011?1
Polistes biglumis	0110	001201	L011110	212000	001001	110111	110102	00?00100
Polistes biguttatus	0010	001200	030230	301000	00????	??????	??????	?????????
Polistes buyssoni	0010	001200	020220	302000	00????	??????	??????	?????????
Polistes canadensis canadensis								?0*01101
Polistes carnifex carnifex	2010	111200	030220	202001	001111	110111	111102	00?00111
Polistes carolina	0010	101200	030230	201010	101001	1101?1	111&02	???0???1
Polistes cavapyta	0010	001200	020220	302000	00????	??????	??????	?????????
Polistes chinensis antennalis	0110	001201	L011110	212000	001011	110111	111&02	?0?001*0
Polistes cinerascens								01100101
Polistes comanchus navajoe	0010	001200	020220	300000	00????	??????	??????	?????????
Polistes crinitus americanus	0010	001200	030230	202000	00????	??????	??????	?????????
Polistes crinitus crinitus	0010	001200	030230	202000	001001	110111	111102	?0?0*1*1
Polistes dominula	0110	001201	L011110	212000	001001	110111	110102	10?00100
Polistes dorsalis californicus								???001?1
Polistes erythrocephalus								???00001
Polistes exclamans exclamans								?0?001?*
Polistes fuscatus								???011?1
Polistes gallicus								00?00100
Polistes geminatus geminatus								?????????
Polistes instabilis								???010?1
Polistes japonicus								?0?00121
Polistes jokahamae								00100011
Polistes Ianio Ianio								?0?01101
Polistes major major								?0?011?1
Polistes marginalis								?????????
Polistes metricus	0010	101200	030230	202010	101101	110111	110&02	?1?01101
Polistes nimpha								?????????
Polistes occipitalis								?????????
Polistes olivaceus	2010	000101	L000110	202100	121001	110121	010**2	?0000021
Polistes pacificus	0010	00*201	L230200	200000	001111	110111	111302	?0?00111
Polistes perplexus								???011?1
Polistes poeyi haitiensis								???00101
Polistes rothneyi								00100011
Polistes satan								???????????????????????????????????????
Polistes simillimus								???000?1
Polistes snelleni								?1?01111
Polistes stigma bernardii								100001?1
Polistes tenebricosus								00000111
Polistes testaceicolor								???0???1
Polistes versicolor versicolor			020230					

## **Character list**

- 0. Prestigma: no longer than half length of the pterostigma, along ventral part = 0; more than half the length of the pterostigma = 1; about equal to the length of the pterostigma = 2. [additive]
- 1. Male antennae: tapering apically = 0; hooked = 1.
- 2. Clypeal apex: truncate = 0; pointed = 1.
- 3. Clypeal dorsum: straight = 0; produced above tentorial pits = 1.
- 4. Male eyes: contacting clypeus = 0; separated = 1.
- 5. Malar space: shorter than wide = 0; longer = 1.
- 6. Occipital carina: complete to mandibular bases = 0; evanescent toward mandibular bases = 1.
- 7. Pronotal carina: absent = 0; present, lamellate into ventral angle = 1; shortened, reaching pronotal fovea = 2. [additive]
- 8. Pronotal fovea: present = 0; absent = 1.
- 9. Epicnemial carina: absent = 0; present = 1.
- Dorsal Groove: present = 0; anterior portion present, not extending to scrobal sulcus = 1; absent = 2. [additive]
- 11. Mesepisternal punctation: coarse = 0; fine = 1; fine and well separated = 2; reduced = 3. [additive]
- 12. Punctation clathrate: absent = 0; present = 1.
- 13. Propodeal orifice: dorsally rounded = 0; dorsally acute = 1; acute and elongate = 2. [additive]
- 14. Propodeal striae: absent = 0; present = 1; fine = 2; laterally evanescent = 3. [additive]
- 15. Claws: symmetrical = 0; asymmetrical = 1.
- 16. Metasomal Segment I: transversely truncate = 0; petiolate = 1; conical, as wide or wider than long = 2; conical, longer than wide = 3. [nonadditive]
- 17. Metasomal Sternum I: ecarinate = 0; transversely carinate = 1.
- 18. Metasomal Sternum I Striae: astriate = 0; transversely striate near neck, extending weakly posteriorly = 1; transversely striate across entire expanded surface = 2. [additive]
- 19. Lateral process of male metasomal Sternum VII: absent = 0; present = 1.
- 20. Disc of male metasomal Sternum VII: medially slightly depressed = 0; tuberculate = 1.
- 21. Base of male metasomal Sternum VII: without anterior lobes = 0; lobed = 1.
- 22. Ventral margin of digitus: ventrally curved = 0; widened = 1.
- 23. Apex of digitus: narrow = 0; membranous = 1; membranous and saccate = 2. [additive]
- 24. Posterior frame of cranium: Posterior thickening of cranium well developed and tentorial = 0; Posterior thickening of cranium weak tentoria bridge thin and = 1.
- 25. Cranial shape frontal view: Subcircular or suboval with lateral sides uniformly curved = 0; Widest at or below level of line joining anterior tentorial pits = 1.
- 26. Cranial setae: Short sparse = 0; Dense long hairy = 1.
- 27. Head color: Hardly pigmented = 0; Extensively pigmented = 1.
- 28. Clypeus: Mid-point below level of mandibular base = 0; Mid-point at or above level of mandibular base = 1.
- 29. Labral width: Narrower than maximum width of clypeus = 0; As wide as or only slightly narrower than clypeus = 1.
- 30. Labrum except dorsal membraneous area: Narrowed where it joins clypeus = 0; Not narrowed where it joins clypeus = 1.
- 31. Labral shape: Bilobed ventrally = 0; Hardly emarginate ventrally = 1.
- 32. Spicules on palate: Present only ventrally and/or laterally = 1; Absent = 2.
- 33. Mandibular teeth: Strong well sclerotized = 0; Weak sclerotized as strongly as in basal area of mandible = 1.
- 34. Mandibular teeth: Three = 0; Two nearly equal size = 1; Two one shorter or rudimentary = 2. [additive]

- 35. Maxilla: Compressed hardly swollen basally = 0; Strongly basally swollen = 1.
- 36. Maxillary palpus: Thick flat apically = 0; Thick not flat apically = 1.
- 37. Galea: Simple cone with two apical sensilla = 0; Complex, with more than two sensilla = 1; Bilobed apically with single sensillum on each lobe = 2; Bilobed with two sensilla on one of lobes or trilobed = 3; Thick flat apically = 4. [nonadditive]
- 38. Prementum: Circular or subcircular = 0; Rounded quadrate = 1.
- 39. Setae behind each labial palpus: Single or two = 1; Many = 2.
- 40. Postmentum: Small = 0; Large = 1.
- 41. Spicules on postmentum: Absent = 0; Present ventrally and/or laterally absent in area ventral to prementum = 1.
- 42. Spicules on atrial wall: Absent = 0; Present = 1.
- 43. Processes at primary tracheal opening: Absent = 0; Simple not branching = 1.
- 44. Setae on venter of thoracic segment I: Minute or short = 0; Long hairy = 1.
- 45. Setae on venter of abdominal segment I: Minute or short = 0; Long hairy = 1.
- 46. Spicules on venter of thoracic segments II and III: Simple pointed apically = 0; Simple blunt apically or minutely dentate ridges = 1; Absent at least area between leg-bud plates = 2. [nonadditive]
- 47. Larval 10: flat = 0; tuberculate = 1.